HOW TO UPGRADE AN ACM12 & 4/6 WIRE READER CONNECTIONS

Figure 6: Connecting for Firmware Upgrade (CONV4USB)

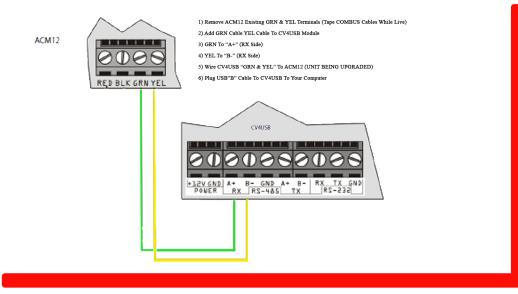
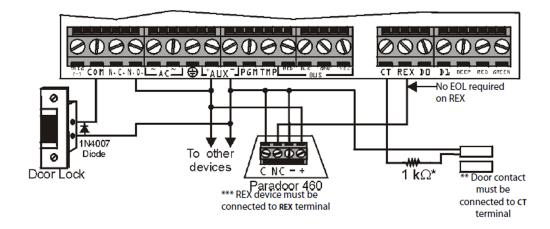


Figure 5: Connecting Access Control Devices



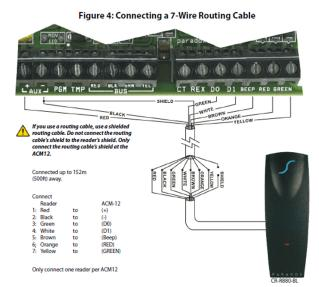
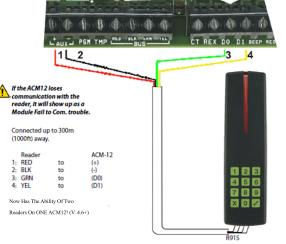


Figure 3: Connecting a 4-Wire Reader (R910 / R915)



R910 (not shown) is connected the same way

CR-R885-BL (not shown) is connected the same way